- **FEATURES**:
  - 1U 20" LCD console drawer
  - Ultra high resolution 1600 x 1200
  - 104-key keyboard with touchpad
  - Short depth design of 650mm(26 inch )Deep
  - Enhanced aesthetics with molded front handle and two point lock

#### **SPECIFICATIONS:**

| LCD Panel                           |   |  |  |
|-------------------------------------|---|--|--|
| Diagonal size                       | 20.1" TFT                                     |  |  |
| Max. Resolution                     | 1600 x 1200                                   |  |  |
| Brightness (cd/m2)                  | 300   |  |  |
| Backlight                           | CCFL  |  |  |
| Colors                              | 16.7M   |  |  |
| Contrast Ratio (typ)                | 800 : 1                                       |  |  |
| Viewing Angle (H/V)                 | 178° x 178°                                   |  |  |
| Active area (mm)                    | 408 x 306                                     |  |  |
| MTBF (hrs)                          | 45,000  |  |  |
| Casing Color                        | Black ( RAL 9005 )                            |  |  |
| Weight (Single console              |   |  |  |
| Net                                 | 14.5 kgs (31.9 lbs)                           |  |  |
| Gross                               | 22 kgs (48.4 lbs)                             |  |  |
| Environmental                       |   |  |  |
| Operating                           | 0 to 50°C Degree                              |  |  |
| Storage                             | -5 to 60°C Degree                             |  |  |
| Relative humidity                   | 5~90%, non-condensing                         |  |  |
| Shock                               | 10G acceleration (11 ms duration)             |  |  |
| Vibration                           | 5~500Hz 1G RMS random vibration               |  |  |
| Regulatory                          | FCC, CE                                       |  |  |
| Power                               |   |  |  |
| Input                               | Auto-sensing 100 to 240VAC, 50 / 60Hz         |  |  |
| Consumption                         | Max. 48 Watt, Standby 5 Watt                  |  |  |
| Product Dimensions (Single console) |   |  |  |
| Product                             | 439.6 x 650 x 44 mm / 23.4 x 25.6 x 1.73 inch |  |  |
| Packing                             | 595 x 860 x 140 mm / 23.4 x 33.9 x 5.5 in     |  |  |
| <del>-</del>                        | ı   |  |  |









# HOW TO USE THE DRAWER



■ Hold the handle and slide out the drawer.



■ Flip up the LCD to a suitable angle



■ Operate the LCD console drawer.

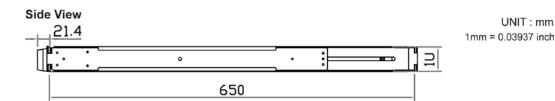
## **DIMENSION**

## Front View

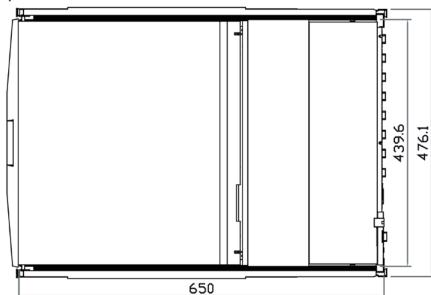


## **Rear View**

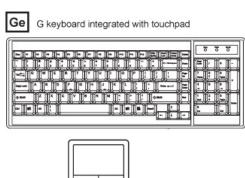





# **Top View**



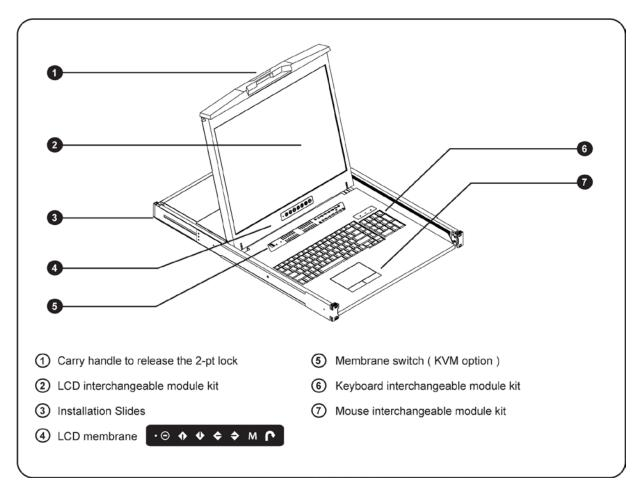
# STANDARD KEYBOARD



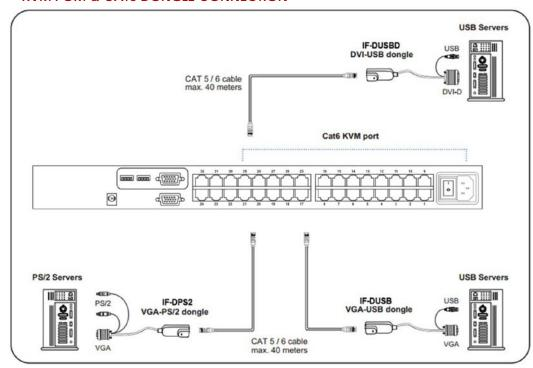
# Supporting layouts



#### STRUCTURE DIAGRAM



#### **KVM PORT & CAT6 DONGLE CONNECTION**





#### IF-DUSBD DVI-USB dongle

- To connect DVI-D connector to the computer's video card
- To connect USB connector to the computer's USB port



# IF-DUSB VGA-USB dongle

- To connect DB-15 connector to the computer's video card
- To connect USB connector to the computer's USB port



#### IF-DPS2 VGA-PS/2 dongle

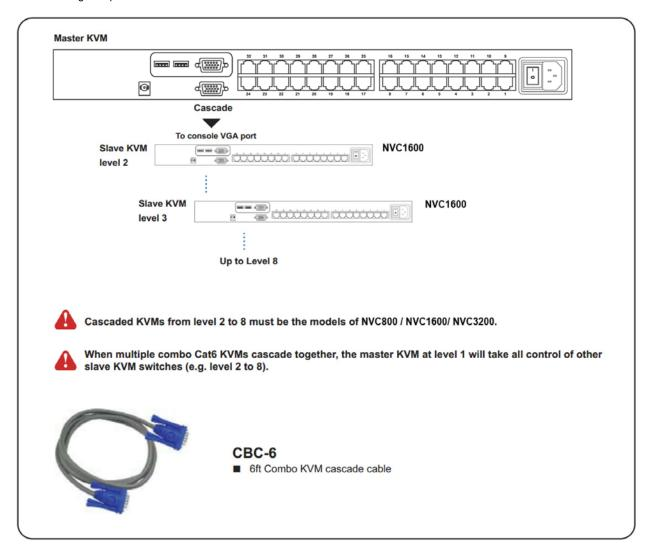
- To connect DB-15 connector to the computer's video card
- To connect PS/2 keyboard connector to the computer's keyboard port
- To connect PS/2 mouse connector to the computer's mouse port

| Cat6 Dongle | EDID        | Resolutions Capable |             |             |            |
|-------------|-------------|---------------------|-------------|-------------|------------|
|             | Resolution  | 4:3                 |             |             | 16:10      |
|             | Hard-coded  | 1024 x 768          | 1280 x 1024 | 1600 x 1200 | 1440 x 900 |
| IF-DPS2     | 1600 x 1200 | ~                   | ~           | ~           | <b>*</b> * |
| IF-DUSB     | 1600 x 1200 | ~                   | ~           | ~           | <b>*</b> * |
| IF-DUSBD    | 1280 x 1024 | ~                   | <b>~</b>    | ×           | x          |

<sup>\*</sup> Requires the user to enable showing unsupported resolutions via the target computer's video adapter settings ( effectively ignoring the DDC / EDID )

# **KVM CASCADE**

- Cascade up to 8 levels, 256 servers
- Cascading multiple KVM with CBC-6 cascade cable

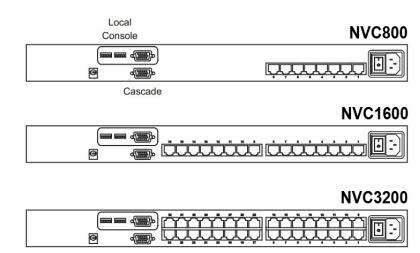


## Combo Cat6 KVM Benefits

- Combo Cat6 KVM with either 8, 16 or 32 ports in 1U
- > Up to 40 meters between your servers & KVM ports
- Cascade switches up to 8 levels & Mix switches between Cat6 & Combo DB-15 KVM
- Support DVI-USB, VGA-USB & VGA-PS/2 server interface
- Mix PS/2, USB & SUN with Multi-Platform switch capability

## **Switch Features & Options**

- Multi lingual on screen display menu
- Advanced user profiles and configurable OSD hot key combinations
- Dual power with failover
- DC power options : 12V / 24V / 48V / 110 ~ 125V



## **KVM SPECIFICATIONS**

| ■ KVM Port            |   |  |  |  |
|-----------------------|---|--|--|--|
| Number of ports:      | 8, 16 or 32   |  |  |  |
| Connector:            | RJ-45   |  |  |  |
| Connectivity:         | DVI-D / VGA connector dongle up to 40 meters (132 feet) via Cat6 / Cat5 cable             |  |  |  |
| ■ Management          |   |  |  |  |
| Multilingual OSD:     | English, France, German, Spanish, Italian,<br>Russian, Simplified Chinese, Japanese       |  |  |  |
| Hotkey combination:   | Scroll-lock, Cap-lock, Num-lock, Alt, Ctrl & Win  |  |  |  |
| Security:             | Password enable & disable, up to 8 users profile for port access                          |  |  |  |
| PC Selection:         | Front button, OSD menu & hotkey   |  |  |  |
| ■ Local Console       |   |  |  |  |
| Graphic<br>Connector: | 1 x DB-15 VGA   |  |  |  |
| Resolution:           | Up to 1600 x 1200   |  |  |  |
| Input device:         | 2 x USB type A for keyboard & mouse   |  |  |  |
| Resolution support:   | 4:3 - max. 1600 x 1200<br>16:10 - max. 1440 x 900   |  |  |  |
| ■ Expansion:          | Up to 256 servers by 8-level cascade  |  |  |  |
| ■ Compatibility       | *   |  |  |  |
| Multi-platform:       | Mix PCs, SUN and Mac G3 / G4 Mac / iMac   |  |  |  |
| Support:              | Windows 7 / Vista / 2003 / XP, Linux, Unix  |  |  |  |
| ■ Power               |   |  |  |  |
| Input:                | Auto sensing 100 to 240VAC, 50 / 60 Hz OR<br>AC / DC power adapter 12V@3.3A<br>(optional) |  |  |  |
| Option DC:            | 12V / 24V / 48V / 110 ~ 125V DC input   |  |  |  |
| Consumption:          | Max. 24 Watt, Standby 5 Watt  |  |  |  |

| ■ Regulatory :         |  |  |  |  |
|------------------------|--|--|--|--|
| Safety:                | cUL, FCC & CE certified                      |  |  |  |
| Environment:           | RoHS2 & REACH compliant                      |  |  |  |
| ■ Environmental        |  |  |  |  |
| Operating:             | 0 to 50°C                                    |  |  |  |
| Storage:               | -5 to 60°C                                   |  |  |  |
| Relative humidity:     | 90%, non-condensing                          |  |  |  |
| Shock:                 | 50G peak acceleration (11ms, half-sine wave) |  |  |  |
| Vibration:             | 58-100Hz / 0.98G (11ms / cycle)              |  |  |  |
| ■ Product Information  |  |  |  |  |
| Dimension (W x D x H): | 443 x 171 x 44 mm / 17.4 x 6.7 x 1.73 inch   |  |  |  |
| Net weight:            | 3 kg / 6.5 lb                                |  |  |  |
| ■ Packing Information  |  |  |  |  |
| Dimension (W x D x H): | 500 x400 x90 mm / 19.7 x 15.7x3.5 inch       |  |  |  |
| Gross weight:          | 5 kg / 11 lb                                 |  |  |  |

