FEATURES:

- 1U 21" widescreen LCD console drawer
- Support Full HD with 1080p resolution
- 104-key notepad SUN Compatible keyboard with touchpad
- New enhanced aesthetics with molded front handle

Drawer Features & Options

- 3G / HD / SD-SDI Broadcast-grade input (w/ speaker)
- HDMI (w/ speaker)
- DC power: 12V / 24V / 48V / 110 ~ 125V

SPECIFICATIONS:

LCD Panel				
Diagonal size	21.5" widescreen TFT			
Max. Resolution	1920 x 1080			
Brightness (cd/m2)	250			
Backlight	LED			
Colors	16.7M			
Contrast Ratio (typ)	1000 : 1			
Viewing Angle (H/V)	170° x 160°			
Active area (mm)	477 x 268			
MTBF (hrs)	30,000			
Casing Color	Black (RAL 9005)			
Weight (Single console				
Net	14.7 kgs / 32.3 lbs			
Gross	18.9 kgs / 41.6 lbs			
Environmental				
Operating	0 to 55°C Degree			
Storage	-20 to 60°C Degree			
Relative humidity	5~90%, non-condensing			
Shock	10G acceleration (11 ms duration)			
Vibration	5~500Hz 1G RMS random vibration			
Regulatory	FCC & CE certified			
Power				
Input	Auto-sensing 100 to 240VAC, 50 / 60Hz			
Consumption	Max. 32 Watt, Standby 4 Watt			
Product Dimensions (Sin	Product Dimensions (Single console)			
Product	441.6 x 670 x 44 mm / 17.4 x 26.4 x 1.73 inch			
Packing	595 x 860 x 140 mm / 23.4 x 33.9 x 5.5 inch			



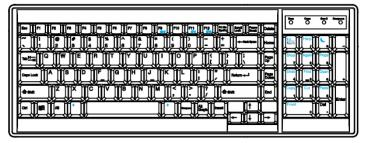


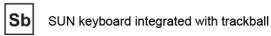



SUN Keyboard / Mouse Options

Se

SUN keyboard integrated with touchpad







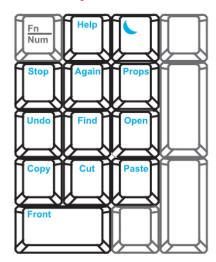




SUN keyboard integrated with touchpad/trackball

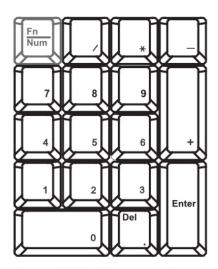
- Incorporates SUN keys, including Stop, Cut, Paste, Compose, Copy and Help
- 104 key notepad keyboard with full numerical pad and SUN function
- USB interface
- · US layout only

How to Use "SUN" Keyboard



Num LED in Off mode

Key pad behaves as a SUN Solar system administration command mode



Num LED in Green mode

Key pad behaves as a normal key pad mode

Audio / Display Keys

* Please ask your supplier for full details



F9

Audio : Mute Display : Degauss



F11

Audio : Decrease volume Display : Decrease contrast



F12

Audio : Increase volume Display : Increase contrast



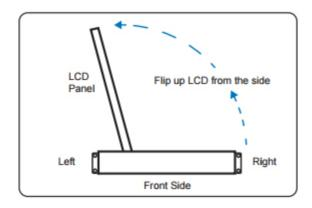
■ Hold the handle and slide out the drawer.



■ Flip up the LCD to a suitable angle



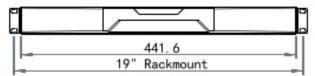
■ Operate the LCD console drawer.



Option - Right Side Open

DIMENSION

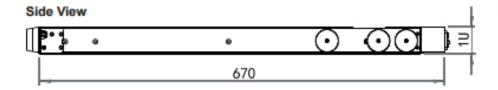
Front View



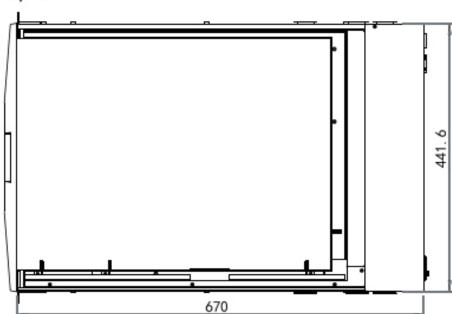
Rear View



UNIT: mm 1mm = 0.03937 inch



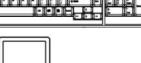
Top View



STANDARD KEYBOARD

e keyboard integrated with touchpad





b keyboard integrated with trackball

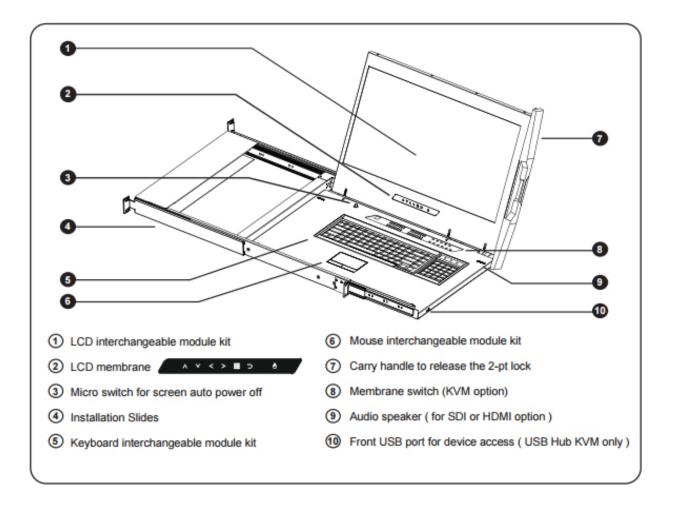




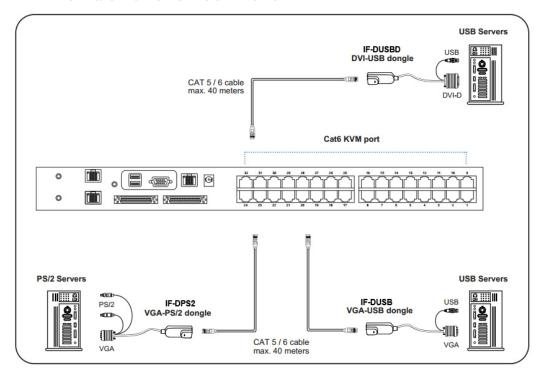
Supporting layouts



STRUCTURE DIAGRAM



KVM PORT & CAT6 DONGLE CONNECTION





IF-DUSBD DVI-USB dongle

- To connect DVI-D connector to the computer's video card
- \blacksquare To connect USB connector to the computer's USB port



IF-DUSB VGA-USB dongle

- To connect DB-15 connector to the computer's video card
- To connect USB connector to the computer's USB port



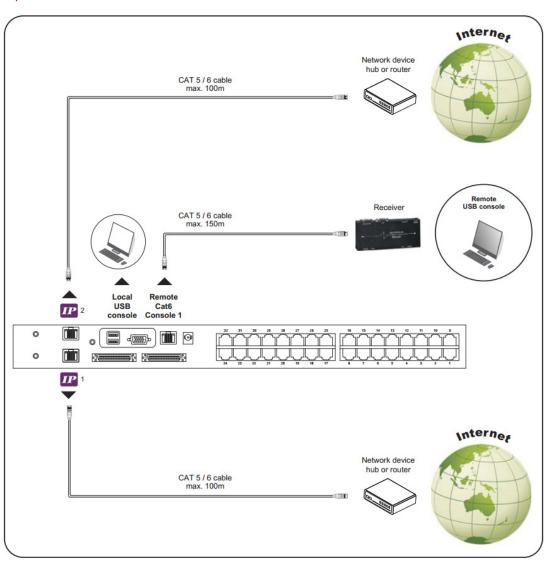
IF-DPS2 VGA-PS/2 dongle

- To connect DB-15 connector to the computer's video card
- To connect PS/2 keyboard connector to the computer's keyboard port
- To connect PS/2 mouse connector to the computer's mouse port

Cat6 Dongle	EDID	Resolutions Capable			
	Resolution	4:3			16:10
	Hard-coded	1024 x 768	1280 x 1024	1600 x 1200	1440 x 900
IF-DPS2	1600 x 1200	~	~	~	* *
IF-DUSB	1600 x 1200	~	~	~	* *
IF-DUSBD	1280 x 1024	~	~	×	x

^{*} Requires the user to enable showing unsupported resolutions via the target computer's video adapter settings (effectively ignoring the DDC / EDID)

IP, REMOTE & LOCAL CONSOLE CONNECTION

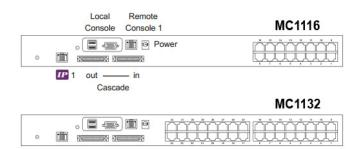


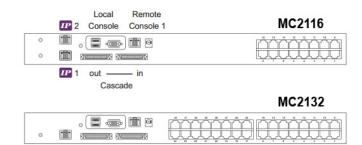
Matrix Cat6 IP KVM Benefits

- > Secure IP remote user access across the world wide web
- Efficient system management with simultaneous multiuser access
- > Capable of connecting 32 or 16 servers per device in 1U
- > Support DVI-USB, VGA-USB & VGA-PS/2 server interface
- > Up to 40 meters between your server & KVM switch
- Enhanced Caté cable management with remote access up to 150m

Switch Features & Options

- Provide a diversity of console to access servers independently and simultaneously
- Use of the RJ45 Cat6 interface allows for a higher number of ports in smaller density
- Greater distances between your switch and servers allow enhanced data center rack layouts
- Multi lingual on screen display menu
- Advanced user profiles and configurable OSD hot key combinations





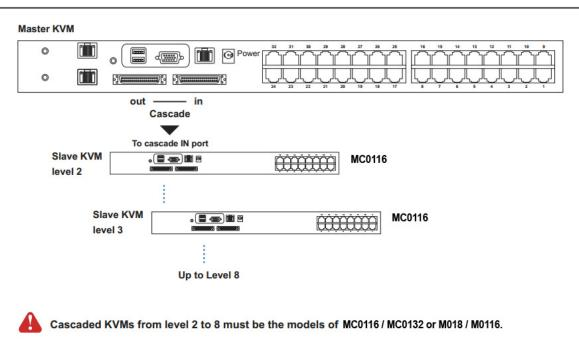
KVM SPECIFICATIONS

■ KVM Port					
Number of ports:	16 or 32				
Connector:	RJ-45				
Connectivity:	DVI-D / VGA connector dongle up to 40 meters (132 feet) via Cat6 / Cat5 cable				
■ Local Console					
Monitor port:	DB15-pin VGA				
Keyboard & mouse port:	2 x USB type connector for keyboard & mouse				
Resolution support:	4:3 - max. 1600x1200 16:10 - max. 1440x900				
■ Cat6 Remote Conso	■ Cat6 Remote Console				
Number of remote port:	1				
Monitor port:	DB15-pin VGA				
Keyboard & mouse port:	2 x USB type connector for keyboard & mouse				
Remote I/O:	RJ45 via Cat5 / Cat5e / Cat6 cable up to 500 feet				
Resolution support:	4·3 -max 1600x1200				
■ IP Remote Console					
Number of IP console:	1 for MC1116 / MC1132 2 for MC2116 / MC2132				
User management:	15-user login, 1 x active user				
Browser:	Internet Explorer, Firefox, Safari				
Security:	SSL v3, RSA, AES, HTTP / HTTPs, CSR				
IP Access:	RJ45 Ethernet per IP console				
Resolution support:	4:3-max. 1600x1200				

Expansion:	Up to 256 servers by 8-level cascade		
Compatibility:			
Multi-platform:	Mix PCs, SUN and Mac G3 / G4 Mac / iMac		
Support:	Windows 7 / Vista / 2003 / XP, Linux, Unix		
Power			
Input:	AC power adapter		
Consumption:	Max. 48 Watt, Standby 5 Watt		
Regulatory:	1		
Safety:	cUL, FCC & CE certified		
Environment:	RoHS2 & REACH compliant		
Environmental			
Operating:	0 to 50°C		
Storage:	-5 to 60°C		
Relative humidity:	90%, non-condensing		
Shock:	50G peak acceleration (11ms, half-sine		
Vibration:	58-100Hz / 0.98G (11ms / cycle)		
Product Information			
Dimension (W x D x H):	443 x 171 x 44 mm / 17.4 x 6.7 x 1.73 inc		
Net weight:	3 kg / 6.5 lb		
Packing Information			
Dimension (W x D x H):	500 x400 x90 mm / 19.7 x 15.7x3.5 inch		
Gross weight:	5 kg / 11 lb		

KVM CASCADE

- Cascade up to 8 levels, 256 servers
- Cascading multiple KVM with CMC-8 cascade cable





When multiple matrix KVMs cascade together, the master KVM at level 1 will take all control of other slave KVM switches (e.g. level 2 to 8).



The slave matrix KVM will be as a port expansion module of the master matrix KVM, the original remote console on slave KVM will be sacrificed and disabled.



CMC-8

■ 8ft Matrix KVM cascade cable